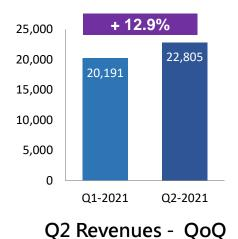


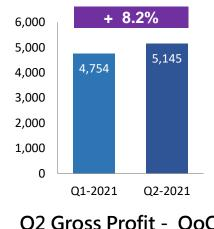
## **Safe Harbor Statement**

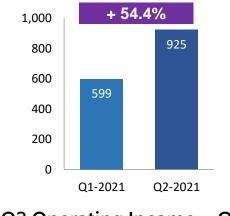
Our discussion may include predictions, estimates and other information that might be considered forward-looking. While these forward-looking statements represent our current judgment on what the future holds, they are subject to risks and uncertainties that could cause actual results to differ materially. Undue reliance should not be placed on any forward-looking statements, which reflect our opinions only as of the date of this presentation. We undertake no obligation to update them.

## 21Q2Financial Results

(NT\$M)





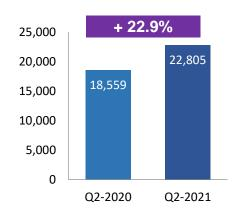




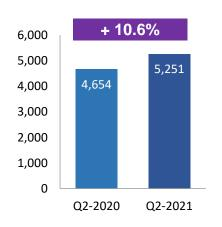
Q2 Gross Profit - QoQ

Q2 Operating Income - QoQ

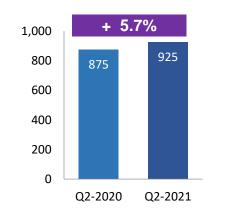
Q2 Net Income- QoQ



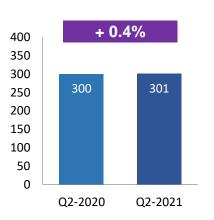
Q2 Revenues - YoY



Q2 Gross Profit - YoY



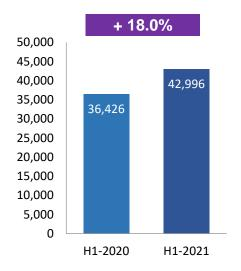
Q2 Operating Income - YoY



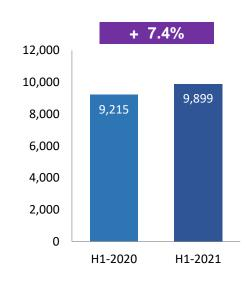
Q2 Net Income- YoY

## 21H1Financial Results

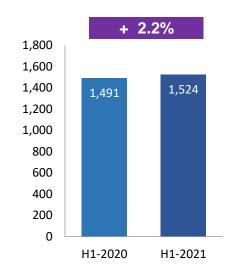
(NT\$M)



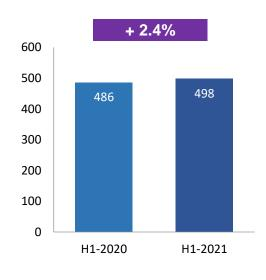
H1 Revenues - YoY



H1 Gross Profit - YoY

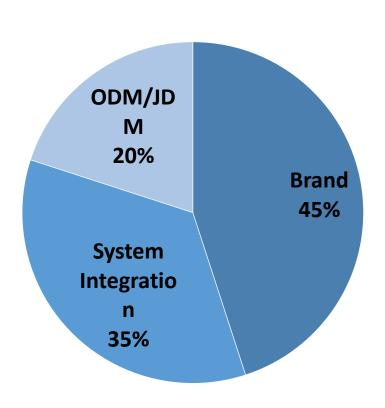


H1 Operating Income - YoY

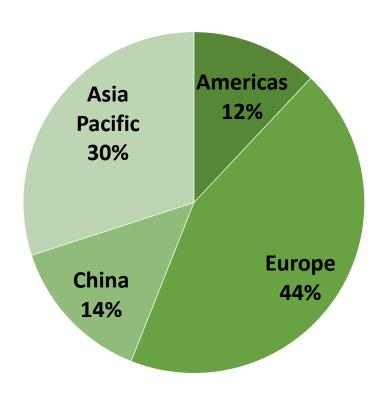


H1 Net Income- YoY

## 21Q2 Performance by Business Segment and Region



**Revenues - Business Segment** 



Revenues - Region